



ACADEMIC ENGLISH PROGRAMME (AEP)

Student's Handbook

Understanding the responsibilities and expectations as a student for the AEP at Just English - New Era University College







Table of Contents

1.		St	udent code of conduct	.3
2.		ΑĒ	EP policy	.3
	i.		Attendance Policy	3
	ii.		Cell phone policy	3
	iii		Academic honesty policy	4
3.		W	hat is Academic English Programme (AEP)?	. 4
4.		Sc	hedules	. 4
	i.		AEP whole semester schedule	4
	ii.		AEP assignment submission schedule	6
5.		NI	EUC AEP website	. 6
	St	ud	lent login page overview	7
		i.	Login	7
		ii.	Support	7
		iii	. Information / Guide	7
		iv	. Announcements	8
6.		ΑĒ	EP books	.8
7.		Co	ourse assessment	.8
	i.		Continuous assessment (70%)	8
	ii.		Final exam (30%)	9
8.		Liv	veSpeak Sessions	.9
9.		Sa	y It Right (SIR)	10
10).	W	hatsapp Groups	10
ΑĮ	р	en	dices	L1
	Α	cce	essing the NEUC AEP website	L1
	Н	ow	to Submit Your Reading and Writing Assignment	14





1. Student code of conduct

Throughout the whole programme, you are expected to:

- i. ensure 100% attendance and punctuality.
- ii. be 100% focused in class.
- iii. put 100% effort in all classes
- iv. have 100% honesty in completing all course assignments, online practices and exams on time.
- v. show respect by being polite and courteous to each other.
- vi. show respect by being polite, courteous and honest with staff and listening to and carrying out instructions.
- vii. adhere to the AEP policies

2. AEP policy

- i. Attendance Policy
 - You must tell your instructors if you are going to miss any of your AEP classes (for any reason).
 - You must send
 - a) an email, or
 - b) a text message via Whatsapp to your instructors if you are going to miss a class.
 - Messages must contain
 - a) your name
 - b) your class name/number
 - c) your reason

You must send this email / message at least 30 minutes before your class starts.

• If you miss any class because of sickness/illness, you must show an authentic medical certificate to your instructor.

A student must attend class regularly to receive a passing grade. A student who does not reach an 80% attendance and whose absence has affected academic progress may receive a lower grade.

- ii. Cell phone policy
 - Cell phones may be used before class, during break, and after class. Cell phone use <u>is not allowed in classrooms</u>, unless your instructor says you can use it.





• During class, cell phones must remain out of sight and in silent mode.

iii. Academic honesty policy

Academic honesty requires students produce all academic work without:

- Copying people's work from the Internet
- Copying a friend's work
- Lying
- Stealing
- Cheating
- Using information without proper citation

If you are found guilty of academic dishonesty, you might receive the following penalties:

- Failing the subject
- Reduced marks
- Suspension from the programme

3. What is Academic English Programme (AEP)?

Overview of the programme

AEP is a 14-week programme aimed to equip students with the necessary language skills for their studies and the workplace, where possible.

This programme is a 2-credit hour course that focuses on improving language skills through in-class lessons and a variety of additional practices and tasks in the areas of:

- i. Reading
- ii. Writing
- iii. Speaking
- iv. Grammar and Vocabulary
- v. Listening

4. Schedules

<u>These schedules are subject to change.</u> Please refer to the schedule given at the beginning of the semester. Schedules will also be available on the NEUC AEP website (newera.justenglish.com).

i. AEP whole semester schedule





ACADEMIC ENGLISH PROGRAMME (AEP) MAY 2024 SEMESTER WHOLE SEMESTER SCHEDULE & COURSE ASSESSMENT

WEEK 1		Online Practice 1	75	
13/5 - 17/5	Online Practice 1 READING			
WEEK 2	Online Practice 2			
20/5 - 24/5	WRITING			
WEEK 3	Online Practice 3			
27/5 - 31/5	GRAMMAR & VOCAB			
WEEK 4	LiveSpeak SESSION 1	3pm-4pm F101, D101, D102,	4pm-5pm D201, D202, D203,	
3/6 - 7/6	Wednesday (5th June)	D103, B101, B102, D301, D302, B301, D401, B401	D204, D205, D206, B201, B202	
WEEK 5		8301, 8401, 8401		
10/6 - 14/6	AS	ASSIGNING WRITING ASSIGNMENT (20%)		
WEEK 6		Online Practice 4		
17/6 - 21/6		READING		
WEEK 7	SUBMISSION OF WRITING ASSIGNMENT		Online Practice 5	
24/6 - 28/6			WRITING	
1/7 - 5/7	MID-SEMESTER BREAK			
WEEK 8	ASSIGNING READING ASSIGNMENT (20%)			
8/7 - 12/7	8/7-12/7		1 (2070)	
	Online Practice 6 VOCAB & GRAMMAR	3pm-4pm F101, D101, D102,		
WEEK 9 15/7 - 19/7	LiveSpeak SESSION 2	D103, B101, B102, D301, D302,	4pm-5pm D201, D202, D203, D204, D205, D206, B201, B202	
25// 25//	Wednesday (17th July)	B301, D401, B401	0204, 0203, 0200, 0201, 0202	
WEEK 10	SUBMISSION OF READING ASSIGNMENT		IMENIT	
22/7 - 26/7	208IAI22ION OL KFADING Y22IGNMEN I			
WEEK 11	Online Practice 7			
29/7 - 2/8	READING			
WEEK 12 5/8 - 9/8				
WEEK 13	Online Practice 8			
12/8 - 16/8	VOCAB & GRAMMAR			
WEEK 14		Online Practice 9		
19/8 - 23/8		READING		
WEEK 15	STUDY BREAK			
26/8 - 30/8	Militari			
WEEK 16 & 17	READING AND WRITING FINAL EXAMS (30%)			
2/9 - 15/9				

COURSE ASSESSMENT (70%)		
WRITING ASSIGNMENT	20%	
READING ASSIGNMENT	20%	
PARTICIPATION	10%	
ONLINE PRACTICE	10%	
LIVECLASS	10%	
FINAL EXAM (30%)		

NOTE: Say It Right is a pronunciation practice that has to be completed throughout the whole semester. There is no due date, but all practices must be done by Week 14.

Public Holidays Observed May 2024 Semester			
22 May 2024	Wednesday	Wesak Day	
3 June 2024	Monday	Yang Di-pertuan Agong's Birthday	
17 June 2024	Monday	Hari Raya Haji	
8 July 2024	Monday	Awal Muharram	
31 Aug 2024	Saturday	National Day	

The table above is a general overview of the programme, including;

- when your classes start and end, (see also; your updated class schedule)
- when your assignments are given, and when they must be submitted,
- when your LiveSpeak sessions are scheduled,
- your online practices, including;
 - a) Say It Right (SIR) pronunciation practices,
 - b) additional tasks from the textbook,
- when your final exams are.





ii. AEP assignment submission schedule

You will have <u>2 weeks</u> to complete **reading and writing assignments**. If you want to submit the assignments earlier, tell your instructors to make sure the submission is received.

Assignment	Week assigned by instructor	Submission / presentation date
Writing	Week 5	Week 7
Reading	Week 8	Week 10

5. **NEUC AEP website**

The official NEUC AEP website is where you can:


- i. access the e-book
- ii. do online practices
- iii. submit assignments (refer to the appendices on how to submit your assignments)
- iv. attend LiveSpeak sessions
- v. have online discussions on the community page

In the case of online classes, you will attend LiveClass via the NEUC AEP website, too. Click <u>here</u> to be redirected to the website.





Student login page overview



i. Login

- You should receive your username and password at the beginning of the semester, before class starts.
- If you have not received your username and password, contact NEUC registrar.
- Refer to the appendices for the <u>quide to login and accessing the</u>
 NEUC AEP website.

ii. Support

 Support is available to be contacted during working hours. However, be sure to go through the guide first before contacting support. If the problem persists, you can reach out for support through the given channels:

For Help: WhatsApp: 010-831 6540 Email: support@sunagolearn.com Support Hours: Mondays to Fridays (gam to 5pm) Excluding Public Holidays

iii. Information / Guide

- The information / guide is a complete guide to help you with logging on to the website, accessing the e-book, attending LiveClass (for online class), accessing the online practices, and posting on the community page.
- Schedules, manuals and other necessary documents will be attached and updated regularly.

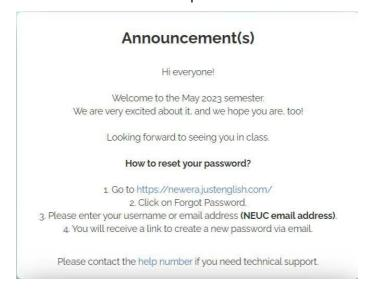






iv. Announcements

• Important announcements will be posted regularly on the front page of the website. Below is an example of an announcement:



6. AEP books

There are different textbooks for each level. For physical class, you will receive a printed textbook. For online class, you can access the e-book via the NEUC AEP website (refer to manual on the NEUC AEP website)

7. Course assessment

The course assessment for this programme is divided into 2 parts: continuous assessment and final exam. All of the assignments and final exams will be checked for plagiarism on Turnitin.

Continuous assessment (70%)

The image below shows the general breakdown of each task and assignment for the continuous assessment.







Writing assignment (20%)
Submission deadline: WEEK 7

Reading assignment (20%) Submission deadline : WEEK 10





Online Practice (10%) 9 exercises Due every week

Participation (10%)
Attendance affects participation marks





LiveSpeak (10%) 2 sessions BONUS

ii. Final exam (30%)



Reading test

2 reading passages MCQ, True/False, Short answers, Vocabulary, HOTS

Writing test

3 topics, choose one

8. LiveSpeak Sessions

- Livespeak sessions are introduced to AEP students of New Era University College to improve their speaking skills by engaging in discussions and interactions with their peers and a native speaker.
- These sessions are also aimed at providing students the necessary help to speak confidently in social and academic situations, through targeted relevant practice.
- There will be 2 online sessions throughout the whole programme. BONUS
 10% as it contributes to the participation marks.
- You can attend LiveSpeak sessions via LiveClass on NEUC AEP website.
 (refer to manual on the NEUC AEP website)
- If you cannot attend the LiveSpeak session, you will have to inform respective class instructors via email or Whatsapp.





9. Say It Right (SIR)

- SIR is a software that allows you to practice correct pronunciation.
- You can complete the SIR practices any time throughout the 14-week semester.
- You can access the SIR on the NEUC AEP website. (refer to manual on the NEUC AEP website)

10. Whatsapp Groups

- A Whatsapp group will be created for each class at the beginning of the semester. Students will join the group via <u>a link posted on the</u> <u>community page on the NEUC AEP website.</u>
- It is compulsory for all students to join their respective Whatsapp groups. Instructors teaching the class will be in the groups to assist and answer queries related to academic matters.

Dos and Don'ts

√ Dos

- Ask questions related to the lesson, assignments, or any tasks given by the instructors.
- Use English to communicate with everyone in the group.
- Respect one another by using appropriate language and words when communicating.

X Don'ts

- Do not spam messages unrelated to academic matters.
- Do not use any other language besides English.
- Do not disrespect anyone.





Appendices

Accessing the NEUC AEP website

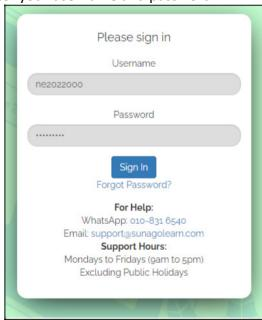
Introduction

All NEUC students must undergo MQA-approved English courses during their studies. Please follow the instructions in this simple manual to ensure that you are able to complete the course well.

What you will need:

Hardware	Software
Personal Computer OR	Windows 8, MacOS 10.14 or newer, Linux
Tablet (8 inch or larger)	Android 8, iOS 12, or newer
Headset or Microphone+Speakers	Google Chrome browser
Internet Connectivity - 2 mbps minimum	Zoom Client (https://zoom.us)

- 1. First, go to https://newera.justenglish.com/.
- 2. Enter your username and password

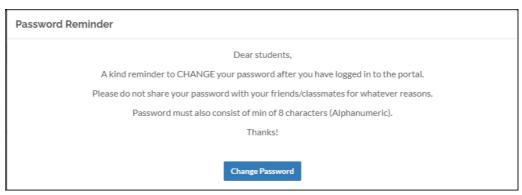


3. Then click the **"Sign In"** button. When you try to log in for the first time, your username is "ne+[your STUDENT ID]" e.g. "ne2022000" and the password is just your ID: password = "2022000".

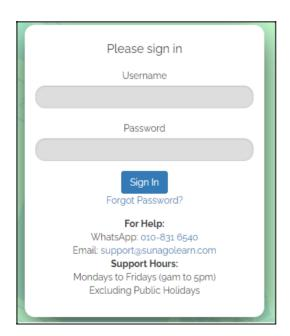




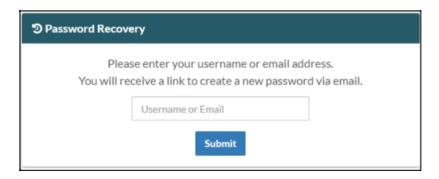
4. Once you log in, you will have to change your password for security purposes.



- 5. Once you have changed your password, you will need to log in again using your new password.
- 6. If you forgot your password, click on Forgot Password.



7. Then, key in your username or your New Era email address.







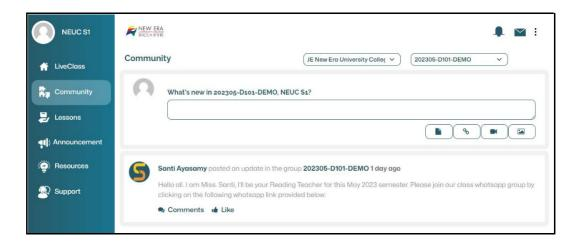
8. Check your email to reset your password. After resetting, log in using your new password.



9. You will then be directed to the Community page. Click on the Community tab to view your class name.



10. In the Community page, your teacher or online coach will write a post, or attach a link, document, video or picture and post them for discussion. Your teacher and fellow classmates will be able to read your post and respond to them by liking or replying to the post, just like Facebook. The sample below shows a teacher posting a short note.

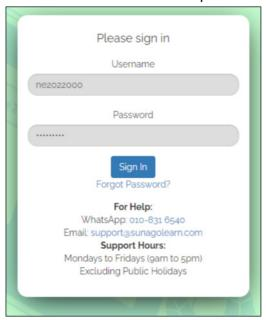






How to Submit Your Reading and Writing Assignment

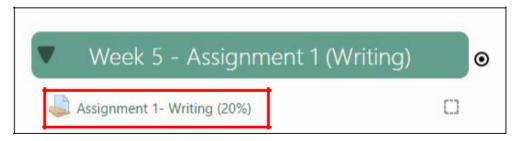
- 1. First, go to https://newera.justenglish.com/.
- 2. Enter your nominated username and password.



3. You will then be directed to the SunagoLearn Community page. Next, click on the **Lessons** tab. Then click on the <u>arrow</u> under **My Courses**.



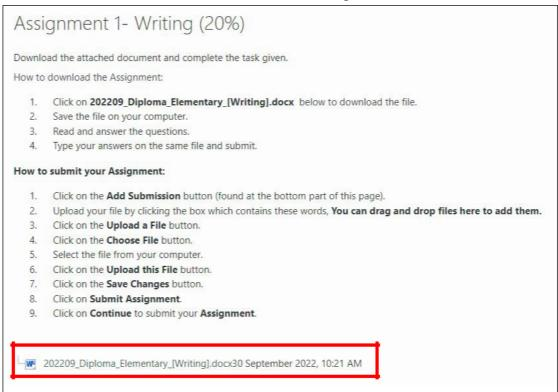
4. Click on the assignment link (Reading/Writing).







5. Click on the document attached to download the assignment.



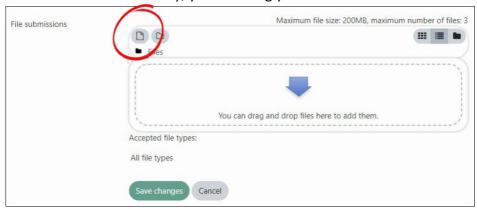
6. To upload your completed assignment, click on **Add Submission**. CLICK ON THE BUTTON WHEN YOU ARE SURE TO SUBMIT YOUR WORK.



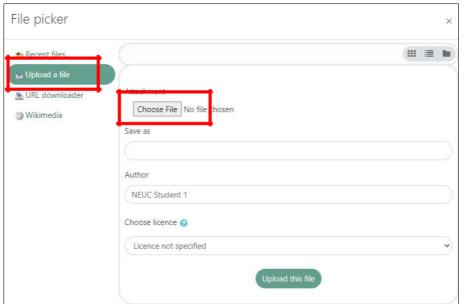




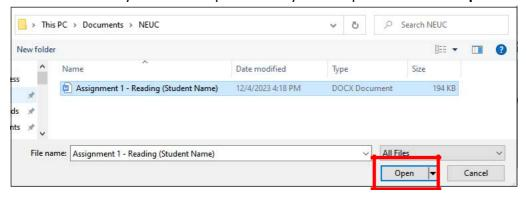
7. You will be directed to the "File Submissions" page. Click on the add file icon as shown below. Alternatively, you can drag your file to add it.



8. Click "Upload a file" then "Choose file".



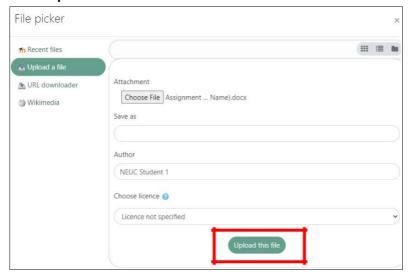
9. Search for the file you want to upload from your computer and click "Open".



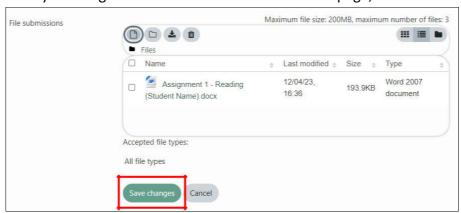




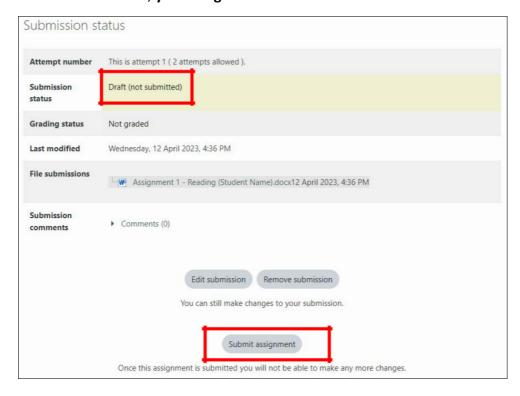
10. Click "Upload this file".



11. Once your assignment is on the "File submissions" page, click "Save changes".



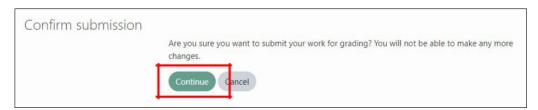
12. Click "Submit assignment" once you are on the "Submission status" page. If you do not click this button, your assignment will not be submitted.







13. Please tick the box and then click "Continue" to complete the process.



14. You may review the status of your submission in "Submission status". Please make sure the status is changed to "SUBMITTED FOR GRADING".

